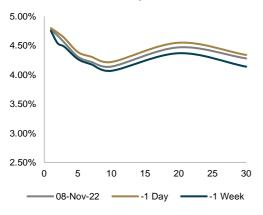
MNC Sekuritas Research Division I November 9, 2022



### Exhibit 1. U.S. Treasury Yield



Source : U.S Treasury Department

### Exhibit 2. Global Gov't Bond Yield

Countries	08-Nov-22	-1 Day	-1 Week
U.S	4.13%	4.22%	4.07%
U.K	3.61%	3.49%	3.47%
Germany	2.34%	2.25%	2.13%
Japan	0.25%	0.26%	0.26%
China	2.69%	2.70%	2.67%
Malaysia	4.50%	4.39%	4.36%
Thailand	3.14%	3.21%	3.21%

Source : Bloomberg

### **Exhibit 3. Market Indicators**

Indicators	Unit	Value
U.S. Treasury	%	4.17
Indo 5-Year CDS	bps	121.62
USD/IDR	points	15,698
BI 7DRR	%	4.75

Source : Bloomberg as of November 8, 2022

#### Global Market Update

- The benchmark 10-year UST note yield declined 9 bps to 4.13% on Tuesday (11/08/22).
- At the same time, the benchmark for short term rate of 2-year maturity lowered 7 bps to 4.66%.
- Yield curve inversion widened and the spread of 2/10 year benchmark stood at -53 bps (vs -50 bps the previous day).
- US equities indices extended gain. The DJI climbed 1.02%; while S&P 500 rose 0.57% and Nasdaq Composite increased 0.49%.
- US Economic Optimism Index reported a decline to 40.4 in Nov-22 (vs 41.6 in Oct-22), a continued pessimistic perception for 15 months in a row amid the Fed's hawkish policy.
- UK reported a YoY increase in retail sales by 1.2% in Oct-22 (vs 1.8% YoY in Sep-22), performing better than forecasts of 0.9% amid soaring cost of living.

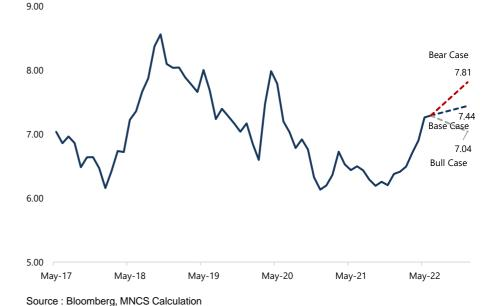
### **Domestic Market Update**

- The benchmark 10-year Indo GB yield (FR0091) declined 2 bps to 7.41% on Tuesday (11/08/22).
- Indonesia's CDS lowered 4.78 bps, at the same time domestic currency IDR appreciated against USD.
- Indonesia's 5-year CDS stood at 121.62 bps yesterday (vs 126.41 the previous day).
- The IDR slightly strengthened against USD and was closed at IDR15,698/USD on Tuesday (vs IDR15,708/USD the previous day).
- Easing pressures on government bond market recently lead to better SUN result. DMO reported an increase in incoming bids to IDR22.3tn yesterday (vs IDR17.1tn in the previous auction), while the total awarded bids amounted to IDR10tn, in-line with indicative target.
- BI's consumer survey reported an increase in Consumer Confidence Index to 120.3 in Oct-22 (vs 117.2 in Sep-22).
- The survey also reported Current Economic Condition Index to 112.3 (vs 108.3 in Sep-22), driven primarily by an increment in purchases of Durable Goods Index, and Consumer Expectation Index to 128.3 (vs 126.1 in Sep-22), propelled by consumer expectations of business activity moving forward.

### **Market Projection**

- Given the recent development on global and domestic market, we expect the 10 year Indo GB yield to move within a range of 7.35-7.55% for today.
- Attractive Indo GB series to be traded today : FR0070, FR0077, FR0044, FR0095, FR0085, FR0091, FR0096.

### Exhibit 4. 10 Year Indo GB Fair Yield



# Tirta Widi Gilang Citradi

Economist & Fixed Income Analyst tirta.citradi@mncgroup.com

# **Fixed Income Report** MNC Sekuritas Research Division I November 9, 2022



# **Exhibit 5. Indo GB Series Valuation**

SeriesCouponMaturityTTMLast PriceYTMYield CurveFFR635.62515-May-230.52100.085.46%5.11%FR469.50015-Jul-230.68102.705.38%5.49%FR3911.75015-Aug-230.77104.915.09%5.65%FR708.37515-Mar-241.35102.176.65%6.39%FR778.12515-May-241.52102.026.70%6.51%FR4410.00015-Sep-241.85105.296.89%6.71%FR816.50015-Jun-252.6099.166.86%6.96%FR4011.00015-Sep-252.85110.536.86%7.01%FR847.25015-Feb-263.27100.707.00%7.08%FR865.50015-Jun-263.6095.407.03%7.13%FR3712.00015-Sep-263.85116.457.04%7.16%FR568.37515-Sep-263.85104.087.14%7.26%FR4210.25015-Jul-274.68112.007.18%7.22%FR4410.00015-Feb-285.27110.757.49%7.29%FR4210.25015-Jul-274.68112.007.18%7.25%FR4410.00015-Feb-285.27110.757.49%7.29%FR4410.00015-Feb-285.2794.587.34%7.31%FR596.375 <t< th=""><th>Fair Price 100.26 102.64 102.52 102.52 102.29 105.63 98.92 110.13 100.46 94.89 116.01 104.01 92.15 99.12 111.74 111.65 94.70 95.58 108.19 104.50 117.90 27.40</th><th>Notes Discounted Premium Discounted Discounted Discounted Premium Premium Premium Premium Fair Premium Fair Discounted Fair Fair Fair Fair Fair Fair</th></t<>	Fair Price 100.26 102.64 102.52 102.52 102.29 105.63 98.92 110.13 100.46 94.89 116.01 104.01 92.15 99.12 111.74 111.65 94.70 95.58 108.19 104.50 117.90 27.40	Notes Discounted Premium Discounted Discounted Discounted Premium Premium Premium Premium Fair Premium Fair Discounted Fair Fair Fair Fair Fair Fair
FR469.50015-Jul-230.68102.705.38%5.49%FR3911.75015-Aug-230.77104.915.09%5.65%FR708.37515-Mar-241.35102.176.65%6.39%FR778.12515-May-241.52102.026.70%6.51%FR4410.00015-Sep-241.85105.296.89%6.71%FR816.50015-Jun-252.6099.166.86%6.96%FR4011.00015-Sep-252.85110.536.86%7.01%FR847.25015-Feb-263.27100.707.00%7.08%FR865.50015-Jun-263.6095.407.03%7.13%FR3712.00015-Sep-263.85116.457.04%7.16%FR568.37515-Sep-263.85104.087.14%7.16%FR4210.25015-Jul-274.4392.597.10%7.22%FR4210.25015-Jul-274.68112.007.18%7.25%FR4710.00015-Feb-285.27110.757.49%7.29%FR646.12515-May-285.5294.587.33%7.33%FR719.00015-Mar-296.35108.017.39%7.36%FR788.25015-May-296.52104.257.42%7.37%FR5210.50015-Aug-307.77117.427.50%7.42%	104.50 102.52 102.29 105.63 98.92 110.13 100.46 94.89 116.01 104.01 92.15 99.12 111.74 111.65 94.70 95.58 108.19 104.50 117.90	Premium Discounted Discounted Discounted Premium Premium Premium Premium Fair Premium Fair Discounted Fair Fair Fair Fair Fair
FR3911.75015-Aug-230.77104.915.09%5.65%FR708.37515-Mar-241.35102.176.65%6.39%FR778.12515-May-241.52102.026.70%6.51%FR4410.00015-Sep-241.85105.296.89%6.71%FR816.50015-Jun-252.6099.166.86%6.96%FR4011.00015-Sep-252.85110.536.86%7.01%FR847.25015-Feb-263.27100.707.00%7.08%FR865.50015-Jun-263.6095.407.03%7.13%FR3712.00015-Sep-263.85116.457.04%7.16%FR568.37515-Sep-263.85104.087.14%7.16%FR905.12515-Apr-274.4392.597.10%7.22%FR4210.25015-Jul-274.68112.007.18%7.25%FR4710.00015-Feb-285.27110.757.49%7.29%FR646.12515-May-285.5294.587.34%7.31%FR956.37515-Aug-285.7795.567.33%7.33%FR719.00015-May-296.35108.017.39%7.36%FR788.25015-May-296.52104.257.42%7.37%FR5210.50015-Aug-307.77117.427.50%7.42%	102.52 102.29 105.63 98.92 110.13 100.46 94.89 116.01 104.01 92.15 99.12 111.74 111.65 94.70 95.58 108.19 104.50 117.90	Discounted Discounted Discounted Premium Premium Premium Fair Premium Fair Discounted Fair Discounted Fair Fair Fair Fair
FR778.12515-May-241.52102.026.70%6.51%FR4410.00015-Sep-241.85105.296.89%6.71%FR816.50015-Jun-252.6099.166.86%6.96%FR4011.00015-Sep-252.85110.536.86%7.01%FR847.25015-Feb-263.27100.707.00%7.08%FR865.50015-Jun-263.6095.407.03%7.13%FR3712.00015-Sep-263.85116.457.04%7.16%FR568.37515-Sep-263.85104.087.14%7.16%FR905.12515-Apr-274.4392.597.10%7.22%FR597.00015-May-274.5299.227.21%7.23%FR4710.00015-Feb-285.27110.757.49%7.29%FR646.12515-May-285.5294.587.34%7.31%FR956.37515-Aug-285.7795.567.33%7.33%FR719.00015-Mar-296.35108.017.39%7.36%FR788.25015-May-296.52104.257.42%7.37%FR5210.50015-Aug-307.77117.427.50%7.42%	102.29 105.63 98.92 110.13 100.46 94.89 116.01 104.01 92.15 99.12 111.74 111.65 94.70 95.58 108.19 104.50 117.90	Discounted Discounted Premium Premium Premium Premium Fair Premium Fair Discounted Fair Discounted Fair Fair Fair Fair
FR4410.00015-Sep-241.85105.296.89%6.71%FR816.50015-Jun-252.6099.166.86%6.96%FR4011.00015-Sep-252.85110.536.86%7.01%FR847.25015-Feb-263.27100.707.00%7.08%FR865.50015-Jun-263.6095.407.03%7.13%FR3712.00015-Sep-263.85116.457.04%7.16%FR568.37515-Sep-263.85104.087.14%7.16%FR905.12515-Apr-274.4392.597.10%7.22%FR597.00015-May-274.5299.227.21%7.23%FR4210.25015-Jul-274.68112.007.18%7.25%FR4710.00015-Feb-285.27110.757.49%7.29%FR646.12515-May-285.5294.587.33%7.33%FR719.00015-Mar-296.35108.017.39%7.36%FR788.25015-May-296.52104.257.42%7.37%FR5210.50015-Aug-307.77117.427.50%7.42%	105.63 98.92 110.13 100.46 94.89 116.01 104.01 92.15 99.12 111.74 111.65 94.70 95.58 108.19 104.50 117.90	Discounted Premium Premium Premium Premium Fair Premium Fair Discounted Fair Discounted Fair Fair Fair Fair
FR4410.00015-Sep-241.85105.296.89%6.71%FR816.50015-Jun-252.6099.166.86%6.96%FR4011.00015-Sep-252.85110.536.86%7.01%FR847.25015-Feb-263.27100.707.00%7.08%FR865.50015-Jun-263.6095.407.03%7.13%FR3712.00015-Sep-263.85116.457.04%7.16%FR568.37515-Sep-263.85104.087.14%7.16%FR905.12515-Apr-274.4392.597.10%7.22%FR597.00015-May-274.5299.227.21%7.23%FR4210.25015-Jul-274.68112.007.18%7.25%FR4710.00015-Feb-285.27110.757.49%7.29%FR646.12515-May-285.5294.587.33%7.33%FR719.00015-Mar-296.35108.017.39%7.36%FR788.25015-May-296.52104.257.42%7.37%FR5210.50015-Aug-307.77117.427.50%7.42%	98.92 110.13 100.46 94.89 116.01 104.01 92.15 99.12 111.74 111.65 94.70 95.58 108.19 104.50 117.90	Premium Premium Premium Premium Fair Premium Fair Discounted Fair Fair Fair Fair Fair
FR4011.00015-Sep-252.85110.536.86%7.01%FR847.25015-Feb-263.27100.707.00%7.08%FR865.50015-Jun-263.6095.407.03%7.13%FR3712.00015-Sep-263.85116.457.04%7.16%FR568.37515-Sep-263.85104.087.14%7.16%FR905.12515-Apr-274.4392.597.10%7.22%FR597.00015-May-274.5299.227.21%7.23%FR4210.25015-Jul-274.68112.007.18%7.25%FR4710.00015-Feb-285.27110.757.49%7.29%FR646.12515-May-285.5294.587.34%7.31%FR956.37515-Aug-285.7795.567.33%7.33%FR719.00015-Mar-296.35108.017.39%7.36%FR788.25015-May-296.52104.257.42%7.37%FR5210.50015-Aug-307.77117.427.50%7.42%	110.13 100.46 94.89 116.01 104.01 92.15 99.12 111.74 111.65 94.70 95.58 108.19 104.50 117.90	Premium Premium Premium Fair Premium Fair Discounted Fair Discounted Fair Fair Fair
FR847.25015-Feb-263.27100.707.00%7.08%FR865.50015-Jun-263.6095.407.03%7.13%FR3712.00015-Sep-263.85116.457.04%7.16%FR568.37515-Sep-263.85104.087.14%7.16%FR905.12515-Apr-274.4392.597.10%7.22%FR597.00015-May-274.5299.227.21%7.23%FR4210.25015-Jul-274.68112.007.18%7.25%FR4710.00015-Feb-285.27110.757.49%7.29%FR646.12515-May-285.5294.587.34%7.31%FR956.37515-Aug-285.7795.567.33%7.33%FR719.00015-Mar-296.35108.017.39%7.36%FR788.25015-May-296.52104.257.42%7.37%FR5210.50015-Aug-307.77117.427.50%7.42%	100.46 94.89 116.01 104.01 92.15 99.12 111.74 111.65 94.70 95.58 108.19 104.50 117.90	Premium Premium Fair Premium Fair Fair Discounted Fair Fair Fair Fair Fair
FR865.50015-Jun-263.6095.407.03%7.13%FR3712.00015-Sep-263.85116.457.04%7.16%FR568.37515-Sep-263.85104.087.14%7.16%FR905.12515-Apr-274.4392.597.10%7.22%FR597.00015-May-274.5299.227.21%7.23%FR4210.25015-Jul-274.68112.007.18%7.25%FR4710.00015-Feb-285.27110.757.49%7.29%FR646.12515-May-285.5294.587.34%7.31%FR956.37515-Aug-285.7795.567.33%7.33%FR719.00015-Mar-296.35108.017.39%7.36%FR788.25015-May-296.52104.257.42%7.37%FR5210.50015-Aug-307.77117.427.50%7.42%	94.89 116.01 104.01 92.15 99.12 111.74 111.65 94.70 95.58 108.19 104.50 117.90	Premium Premium Fair Premium Fair Fair Discounted Fair Fair Fair Fair
FR3712.00015-Sep-263.85116.457.04%7.16%FR568.37515-Sep-263.85104.087.14%7.16%FR905.12515-Apr-274.4392.597.10%7.22%FR597.00015-May-274.5299.227.21%7.23%FR4210.25015-Jul-274.68112.007.18%7.25%FR4710.00015-Feb-285.27110.757.49%7.29%FR646.12515-May-285.5294.587.34%7.31%FR956.37515-Aug-285.7795.567.33%7.33%FR719.00015-Mar-296.35108.017.39%7.36%FR788.25015-May-296.52104.257.42%7.37%FR5210.50015-Aug-307.77117.427.50%7.42%	116.01 104.01 92.15 99.12 111.74 111.65 94.70 95.58 108.19 104.50 117.90	Premium Fair Premium Fair Fair Discounted Fair Fair Fair Fair
FR568.37515-Sep-263.85104.087.14%7.16%FR905.12515-Apr-274.4392.597.10%7.22%FR597.00015-May-274.5299.227.21%7.23%FR4210.25015-Jul-274.68112.007.18%7.25%FR4710.00015-Feb-285.27110.757.49%7.29%FR646.12515-May-285.5294.587.34%7.31%FR956.37515-Aug-285.7795.567.33%7.33%FR719.00015-Mar-296.35108.017.39%7.36%FR788.25015-May-296.52104.257.42%7.37%FR5210.50015-Aug-307.77117.427.50%7.42%	104.01 92.15 99.12 111.74 111.65 94.70 95.58 108.19 104.50 117.90	Fair Premium Fair Fair Discounted Fair Fair Fair Fair
FR905.12515-Apr-274.4392.597.10%7.22%FR597.00015-May-274.5299.227.21%7.23%FR4210.25015-Jul-274.68112.007.18%7.25%FR4710.00015-Feb-285.27110.757.49%7.29%FR646.12515-May-285.5294.587.34%7.31%FR956.37515-Aug-285.7795.567.33%7.33%FR719.00015-Mar-296.35108.017.39%7.36%FR788.25015-May-296.52104.257.42%7.37%FR5210.50015-Aug-307.77117.427.50%7.42%	92.15 99.12 111.74 111.65 94.70 95.58 108.19 104.50 117.90	Premium Fair Fair Discounted Fair Fair Fair Fair
FR597.00015-May-274.5299.227.21%7.23%FR4210.25015-Jul-274.68112.007.18%7.25%FR4710.00015-Feb-285.27110.757.49%7.29%FR646.12515-May-285.5294.587.34%7.31%FR956.37515-Aug-285.7795.567.33%7.33%FR719.00015-Mar-296.35108.017.39%7.36%FR788.25015-May-296.52104.257.42%7.37%FR5210.50015-Aug-307.77117.427.50%7.42%	99.12 111.74 111.65 94.70 95.58 108.19 104.50 117.90	Fair Fair Discounted Fair Fair Fair Fair
FR4210.25015-Jul-274.68112.007.18%7.25%FR4710.00015-Feb-285.27110.757.49%7.29%FR646.12515-May-285.5294.587.34%7.31%FR956.37515-Aug-285.7795.567.33%7.33%FR719.00015-Mar-296.35108.017.39%7.36%FR788.25015-May-296.52104.257.42%7.37%FR5210.50015-Aug-307.77117.427.50%7.42%	111.74 111.65 94.70 95.58 108.19 104.50 117.90	Fair Discounted Fair Fair Fair Fair
FR4710.00015-Feb-285.27110.757.49%7.29%FR646.12515-May-285.5294.587.34%7.31%FR956.37515-Aug-285.7795.567.33%7.33%FR719.00015-Mar-296.35108.017.39%7.36%FR788.25015-May-296.52104.257.42%7.37%FR5210.50015-Aug-307.77117.427.50%7.42%	111.65 94.70 95.58 108.19 104.50 117.90	Discounted Fair Fair Fair Fair
FR646.12515-May-285.5294.587.34%7.31%FR956.37515-Aug-285.7795.567.33%7.33%FR719.00015-Mar-296.35108.017.39%7.36%FR788.25015-May-296.52104.257.42%7.37%FR5210.50015-Aug-307.77117.427.50%7.42%	94.70 95.58 108.19 104.50 117.90	Fair Fair Fair Fair
FR956.37515-Aug-285.7795.567.33%7.33%FR719.00015-Mar-296.35108.017.39%7.36%FR788.25015-May-296.52104.257.42%7.37%FR5210.50015-Aug-307.77117.427.50%7.42%	95.58 108.19 104.50 117.90	Fair Fair Fair
FR719.00015-Mar-296.35108.017.39%7.36%FR788.25015-May-296.52104.257.42%7.37%FR5210.50015-Aug-307.77117.427.50%7.42%	108.19 104.50 117.90	Fair Fair
FR788.25015-May-296.52104.257.42%7.37%FR5210.50015-Aug-307.77117.427.50%7.42%	104.50 117.90	Fair
FR52 10.500 15-Aug-30 7.77 117.42 7.50% 7.42%	117.90	
		Fair
FR82 7.000 15-Sep-30 7.85 97.33 7.45% 7.43%	07 40	
	97.49	Fair
FR87 6.500 15-Feb-31 8.27 94.09 7.47% 7.44%	94.26	Fair
FR85 7.750 15-Apr-31 8.43 101.00 7.59% 7.44%	101.88	Discounted
FR73 8.750 15-May-31 8.52 107.80 7.49% 7.45%	108.11	Fair
FR54 9.500 15-Jul-31 8.68 112.76 7.47% 7.45%	112.90	Fair
FR91 6.375 15-Apr-32 9.43 93.07 7.41% 7.47%	92.65	Fair
FR58 8.250 15-Jun-32 9.60 104.95 7.52% 7.48%	105.22	Fair
FR74 7.500 15-Aug-32 9.77 99.83 7.52% 7.48%	100.11	Fair
FR96 7.000 15-Feb-33 10.27 96.16 7.54% 7.49%	96.50	Fair
FR65 6.625 15-May-33 10.52 92.99 7.61% 7.50%	93.72	Discounted
FR68 8.375 15-Mar-34 11.35 105.75 7.61% 7.51%	106.49	Discounted
FR80 7.500 15-Jun-35 12.60 99.71 7.54% 7.53%	99.72	Fair
FR72 8.250 15-May-36 13.52 105.06 7.64% 7.55%	105.90	Discounted
FR88 6.250 15-Jun-36 13.60 88.50 7.62% 7.55%	89.08	Fair
FR45 9.750 15-May-37 14.52 117.50 7.72% 7.56%	119.13	Discounted
FR93 6.375 15-Jul-37 14.68 93.51 7.09% 7.56%	89.59	Premium
FR75 7.500 15-May-38 15.52 99.42 7.56% 7.57%	99.39	Fair
FR50 10.500 15-Jul-38 15.68 125.48 7.68% 7.57%	126.63	Discounted
FR98 7.125 15-Jun-38 15.60 96.48 7.46% 7.57%	95.97	Premium
FR79 8.375 15-Apr-39 16.43 106.27 7.69% 7.58%	107.44	Discounted
FR83 7.500 15-Apr-40 17.43 98.76 7.63% 7.58%	99.19	Fair
FR57 9.500 15-May-41 18.52 116.56 7.80% 7.59%	118.82	Discounted
FR62 6.375 15-Apr-42 19.43 89.38 7.42% 7.60%	87.69	Premium
FR92 7.125 15-Jun-42 19.60 98.38 7.28% 7.60%	95.21	Premium
FR97 7.125 15-Jun-43 20.60 96.29 7.53% 7.60%	95.05	Fair
FR67 8.750 15-Feb-44 21.27 111.87 7.61% 7.61%	111.94	Fair
FR76 7.375 15-May-48 25.52 97.21 7.62% 7.62%	97.21	Fair
FR89 6.875 15-Aug-51 28.77 92.26 7.54% 7.63%	91.19	Premium

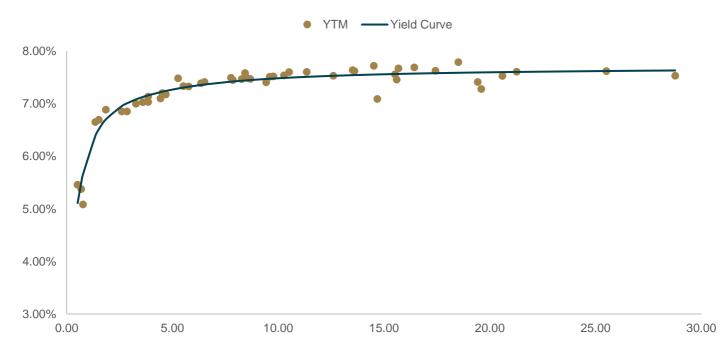
Source : Bloomberg, MNCS Calculation as of November 8, 2022

# **Fixed Income Report**

MNC Sekuritas Research Division I November 9, 2022

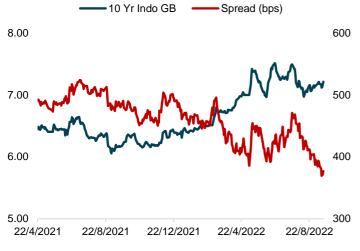


# **Exhibit 6. Indo GB Yield Curve**

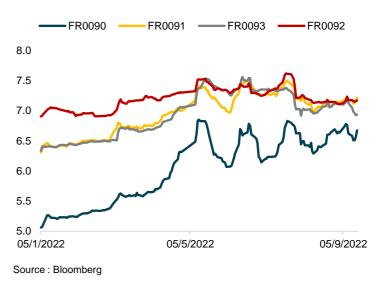


Source : Bloomberg, MNCS Calculation as of November 8, 2022

## Exhibit 7. 10 Year U.S. Treasury & Indo GB Spread



## Exhibit 8. Indo GB Benchmark Series Yield (%)



Source : Bloomberg, MNCS Calculation

# Exhibit 9. Indo GB Ownership by Type of Investors (%)

Bond Holder	Nov-21	Dec-21	Jan-22	Feb-22	Mar-22	Apr-22	May-22	Jun-22	Jul-22	Aug-22	Sep-22	Oct-22
Bank	35.63	34.01	35.47	35.82	35.03	32.81	33.85	29.55	33.54	32.08	31.42	31.93
Central Bank (Nett)	13.10	17.13	15.20	14.12	15.15	17.77	16.56	20.89	17.18	18.66	19.38	18.79
Mutual Fund	3.42	3.38	3.20	3.14	3.19	3.18	3.13	3.16	3.14	3.14	3.06	3.04
Insurance & Pension Fund	14.44	14.00	14.52	14.77	15.22	15.33	15.68	15.94	16.32	16.29	16.54	16.63
Foreign	20.55	19.05	18.97	18.82	17.57	17.03	16.56	16.09	15.36	15.24	14.31	14.19
Individuals	5.08	4.73	4.83	5.32	5.61	5.63	5.80	5.81	5.89	5.86	6.37	6.39
Others	7.78	7.70	7.82	8.01	8.22	8.26	8.42	8.56	8.55	8.73	8.92	9.01
Source : DJPPR as of October, 10 2022												



# **MNC Research Industry Ratings Guidance**

OVERWEIGHT: Stock's total return is estimated to be above the average total return of our industry coverage universe over next 6-12 months
NEUTRAL: Stock's total return is estimated to be in line with the average total return of our industry coverage universe over next 6-12 months
UNDERWEIGHT: Stock's total return is estimated to be below the average total return of our industry coverage universe over next 6-12 months

## **MNC Research Investment Ratings Guidance**

BUY : Share price may exceed 10% over the next 12 months
HOLD : Share price may fall within the range of +/- 10% of the next 12 months
SELL : Share price may fall by more than 10% over the next 12 months
Not Rated : Stock is not within regular research coverage

# PT MNC SEKURITAS

MNC Financial Center Lt. 14 – 16 Jl. Kebon Sirih No. 21 - 27, Jakarta Pusat 10340 Telp : (021) 2980 3111 Fax : (021) 3983 6899 Call Center : 1500 899

### Disclaimer

This research report has been issued by PT MNC Sekuritas, It may not be reproduced or further distributed or published, in whole or in part, for any purpose. PT MNC Sekuritas has based this document on information obtained from sources it believes to be reliable but which it has not independently verified; PT MNC Sekuritas makes no guarantee, representation or warranty and accepts no responsibility to liability as to its accuracy or completeness. Expression of opinion herein are those of the research department only and are subject to change without notice. This document is not and should not be construed as an offer or the solicitation of an offer to purchase or subscribe or sell any investment. PT MNC Sekuritas and its affiliates and/or their offices, director and employees may own or have positions in any investment mentioned herein or any investment related thereto and may from time to time add to or dispose of any such investment. PT MNC Sekuritas thereto) and may sell them to or buy them from customers on a principal basis and may also perform or seek to perform investment banking or underwriting services for or relating to those companies.